
# 25 Guitar Scale Hacks That Will Make You a Better Player I Graham Tippett

Learning guitar scales is one of the most important things you can do to improve your playing. Scales are the building blocks of music, and they can help you to improve your technique, your speed, and your accuracy. But learning scales can also be a bit of a grind. If you're not careful, you can easily get bored and give up. That's where these 25 guitar scale hacks come in.



25 Guitar Scale Hacks by Graham Tippett 🚖 🚖 🚖 🌟 🔺 4 out of 5 Language : English File size : 6136 KB Text-to-Speech : Enabled Screen Reader : Supported Enhanced typesetting: Enabled Word Wise : Enabled Print length : 50 pages Lending : Enabled



These hacks will help you to learn scales more quickly, more easily, and more  $楽 \cup <$ . So if you're ready to take your guitar playing to the next level, read on!

# 1. Start with the easiest scales

There are dozens of different guitar scales, but you don't need to learn them all at once. Start with the easiest scales, such as the major scale, the minor scale, and the pentatonic scale. Once you've mastered these scales, you can start to learn more advanced scales.

#### 2. Use a metronome

A metronome is a great way to improve your timing and accuracy. When you practice scales with a metronome, you'll learn to play at a consistent tempo. This will help you to develop a more solid foundation for your playing.

# 3. Play scales in different positions

Don't just play scales in one position. Move them around the fretboard to work on your finger dexterity and your knowledge of the guitar neck.

## 4. Play scales in different rhythms

Don't just play scales in eighth notes. Try playing them in sixteenth notes, triplets, and other rhythms. This will help you to develop a more fluid and expressive playing style.

# 5. Experiment with different picking techniques

There are many different ways to pick guitar strings. Experiment with different picking techniques to find one that you're comfortable with.

# 6. Use a scale chart

A scale chart is a great way to visualize the notes in a scale. This can help you to learn scales more quickly and easily.

# 7. Find a practice buddy

Learning scales with a friend can be more fun and motivating. Find a practice buddy who is also interested in learning scales, and practice together regularly.

# 8. Set realistic goals

Don't try to learn too many scales too quickly. Set realistic goals for yourself, and focus on learning one scale at a time.

# 9. Be patient

Learning guitar scales takes time and practice. Don't get discouraged if you don't see results immediately. Just keep practicing, and you will eventually reach your goals.

## 10. Have fun!


Learning guitar scales should be enjoyable. If you're not having fun, you're less likely to stick with it. So find ways to make practicing scales more fun for yourself.

Learning guitar scales is an essential part of becoming a better player. By following these 25 hacks, you can make the learning process easier, more enjoyable, and more effective.

## **Additional Resources**


- 10 Tips for Learning Guitar Scales
- 4 Tips for Practicing Guitar Scales
- Stupid Simple Guitar Scale Exercises

25 Guitar Scale Hacks by Graham Tippett




🚖 🚖 🚖 🚖 4 out of 5		
Language	:	English
File size	:	6136 KB
Text-to-Speech	:	Enabled
Screen Reader	:	Supported
Enhanced typesetting	:	Enabled
Word Wise	:	Enabled
Print length	:	50 pages
Lending	:	Enabled

DOWNLOAD E-BOOK 📆



# Musorgsky and His Circle: A Russian Musical Revolution

Modest Mussorgsky was a Russian composer who played a pivotal role in the development of Russian classical music. He was a member of the "Mighty Handful," a group of...



# Ranking the 80s with Bill Carroll: A Nostalgic Journey Through Iconic Pop Culture

Prepare to embark on a captivating expedition through the vibrant and unforgettable era of the 1980s. Join renowned pop culture expert Bill Carroll as he expertly ranks...